



# Patient survey report 2018

Adult Inpatient Survey 2018 Derby Teaching Hospitals NHS Foundation Trust

### NHS Patient Survey Programme Adult Inpatient Survey 2018

### The Care Quality Commission

The Care Quality Commission is the independent regulator of health and adult social care in England. We make sure health and social care services provide people with safe, effective, compassionate, high-quality care and we encourage care services to improve. Our role is to register care providers, and to monitor, inspect and rate services. If a service needs to improve, we take action to make sure this happens. We speak with an independent voice, publishing regional and national views of the major quality issues in health and social care.

### **Adult Inpatient Survey 2018**

To improve the quality of services that the NHS delivers, it is important to understand what people think about their care and treatment. One way of doing this is by asking people who have recently used health services to tell us about their experiences.

The 2018 survey of adult inpatient (sixteenth iteration of the survey) involved 144 acute and specialist NHS trusts. 76,668 people responded to the survey, yielding an adjusted response rate of 45%.

Patients were eligible for the survey if they were aged 16 years or older, had spent at least one night in hospital and were not admitted to maternity or psychiatric units. Trusts sampled patients discharged during July 2018<sup>1</sup>. Trusts counted back from the last day of July 2018, including every consecutive discharge, until they had selected 1,250 patients (or, for a small number of specialist trusts who could not reach the required sample size, until they had reached 1st January 2018). Fieldwork took place between August 2018 and January 2019.

Surveys of adult inpatients were also carried out in 2002 and annually from 2004 to 2018. Although questionnaire redevelopments took place over the years, the survey results for this year are largely comparable to those from previous iterations.

The Adult Inpatient Survey is part of a wider programme of NHS patient surveys which covers a range of topics, including children and young people's services, community mental health services, urgent and emergency care services and maternity services. To find out more about the programme and to see the results from previous surveys, please see the links in the 'Further information' section.

CQC will use the results from the survey in the regulation, monitoring and inspection of NHS acute trusts in England. We will use data from the survey in our system of CQC Insight, which provides inspectors with an assessment of performance in areas of care within an NHS trust that need to be followed up. Survey data will also be used to support CQC inspections. NHS England will use the results to check progress and improvement against the objectives set out in the NHS mandate, and the Department of Health and Social Care will hold providers to account for the outcomes they achieve. NHS Improvement will use the results to inform their oversight model for the NHS.

This research was carried out in accordance with the international standard for organisations conducting social research (accreditation to ISO20252:2012; certificate number GB08/74322).

### Interpreting the report

This report shows how your trust scored for each evaluative question in the survey, compared with other trusts that took part. It uses an analysis technique called the '**expected range**' to determine if your trust is performing 'about the same', 'better' or 'worse' compared with most other trusts. For more information on the expected range, please see the 'methodology' section below. This approach is designed to help understand the performance of individual trusts, and to identify areas for improvement.

<sup>&</sup>lt;sup>1</sup>39 trusts sampled additional months because of small patient throughputs.

This report shows the same data as published on the CQC website

(<u>http://www.cqc.org.uk/surveys/inpatient</u>). The CQC website displays the data in a more simplified way, identifying whether a trust performed 'better', 'worse' or 'about the same' as the majority of other trusts for each question and section.

#### Standardisation

People's characteristics, such as age and gender, can influence their experience of care and the way they report it. For example, research shows that men tend to report more positive experiences than women, and older people more so than younger people. Since trusts have differing profiles of people who use their services, this could potentially affect their results and make trust comparisons difficult. A trust's results could appear better or worse than if they had a slightly different profile of people.

To account for this, we 'standardise' the data, which means we apply a weight to individual responses to account for differences in demographic profile between trusts. For each trust, results have been standardised by age, gender and method of admission (emergency or elective) of respondents to reflect the 'national' age-gender-admission type distribution (based on all respondents to the survey). This helps to ensure that no trust will appear better or worse than another because of its respondent profile. It therefore enables a more accurate comparison of results from trusts with different population profiles. In most cases this standardisation will not have a large impact on trust results; it does, however, make comparisons between trusts as fair as possible.

#### Scoring

For each question in the survey, the individual (standardised) responses are converted into scores on a scale from 0 to 10. A score of 10 represents the best possible response and a score of zero the worst. The higher the score for each question, the better the trust is performing.

It is not appropriate to score all questions in the questionnaire as not all of the questions assess the trust. For example, they may be descriptive questions such as Q1 asking respondents if their inpatient stay was planned in advance or an emergency; or they may be 'routing questions' designed to filter out respondents to whom the following questions do not apply. An example of a routing question would be Q44 "During your stay in hospital, did you have an operation or procedure?" For full details of the scoring please see the technical document (see 'Further information' section).

Section scoring is computed as the arithmetic mean of questions' score after weighting is applied.

#### Graphs

The graphs in this report show how the score for the trust compares to the range of scores achieved by all trusts taking part in the survey. The black diamond shows the score for your trust. The graph is divided into three sections:

- If your trust's score lies in the grey section of the graph, its result is 'about the same' as most other trusts in the survey;
- If your trust's score lies in the orange section of the graph, its result is 'worse' compared with most other trusts in the survey;
- If your trust's score lies in the green section of the graph, its result is 'better' compared with most other trusts in the survey.

The text to the right of the graph states whether the score for your trust is 'better' or 'worse' compared with most other trusts. If there is no text, the score is 'about the same.' These groupings are based on a rigorous statistical analysis of the data, as described in the following 'Methodology' section.

#### Methodology

The 'about the same,' 'better' and 'worse' categories are based on an analysis technique called the '**expected range**' which determines the range within which the trust's score could fall without differing significantly from the average, taking into account the number of respondents for each trust and the scores for all other trusts. If the trust's performance is outside of this range, it means that it

performs significantly above or below what would be expected. If it is within this range, we say that its performance is 'about the same'. Where a trust is identified as performing 'better' or 'worse' than the majority of other trusts, it is very unlikely to have occurred by chance.

In some cases, there will be no orange and/or no green area in the graph. This happens when the expected range for your trust is so broad it encompasses either the highest possible score for all trusts (no green section) or the lowest possible score for all trusts (no orange section). This could be because there were few respondents and/or a lot of variation in their answers.

Please note that if fewer than 30 respondents have answered a question, no score will be displayed for this question (and the corresponding section<sup>2</sup>). This is because the uncertainty around the result is too great.

A technical document providing more detail about the methodology and the scoring applied to each question is available on the CQC website (see 'Further information' section).

#### Tables

At the end of the report you will find tables containing the data used to create the graphs, the response rate for your trust and background information about the people that responded.

Scores from last year's survey are also displayed where available. The column called 'Change from 2017' uses arrows to indicate whether the score for this year shows a statistically significant increase (up arrow), a statistically significant decrease (down arrow) or has shown no statistically significant change (no arrow) compared with 2017. A statistically significant difference means that the change in the result is very unlikely to have occurred by chance. Significance is tested using a two-sample t-test with a significance level of 0.05.

Please note that comparative data is not shown for sections as the questions contained in each section can change year on year.

Where a result for 2017 is not shown, this is because the question was either new this year, or the question wording and/or the response categories have been changed. It is therefore not possible to compare the results as we do not know if any change is caused by alterations in the survey instrument, or variation in a trust's performance.

Comparisons are also not able to be shown if a trust has merged with other trusts since the 2017 survey, or if a trust committed a sampling error in 2017.

### Notes on specific questions

Please note that a variety of acute trusts take part in this survey and not all questions are applicable to every trust. The section below details modifications to certain questions, in some cases this will apply to all trusts, in other cases only to some trusts.

#### All trusts

**Q50 and Q51:** The information collected by Q50 "On the day you left hospital, was your discharge delayed for any reason?" and Q51 "What was the main reason for the delay?" are presented together to show whether a patient's discharge was delayed by reasons attributable to the hospital.

The combined question in this report is labelled as Q51 and is worded as: "Discharge delayed due to wait for medicines/to see doctor/for ambulance."

**Q52:** Information from Q50 and Q51 has been used to score Q52 "How long was the delay?" This assesses the length of a delay to discharge for reasons attributable to the hospital.

**Q53 and Q56:** Respondents who answered Q53 "Where did you go after leaving hospital?" as "I was transferred to another hospital" were not scored for Q56 ("Before you left hospital, were you given any written or printed information about what you should or should not do after leaving

<sup>&</sup>lt;sup>2</sup>The section score is not displayed as it would include fewer questions compared with other trusts hence it is not a fair comparison.

hospital?"). This decision was taken as there is not a requirement for hospital transfers.

#### Trusts with female patients only

**Q11:** If your trust offers services to women only, the score for Q11 "While in hospital, did you ever share a sleeping area, for example a room or bay, with patients of the opposite sex?" is not shown.

#### **Trusts with no A&E Department**

**Q3 and Q4:** The results to these questions are not shown for trusts that do not have an A&E department.

#### Notes on question comparability

The following questions were new questions for 2018, and it is therefore not possible to compare with previous years:

**Q66.** Was the care and support you expected available when you needed it? (section 9 "Leaving hospital")

**Q69.** During this hospital stay, did anyone discuss with you whether you would like to take part in a research study? (section 10 "Overall views of care and services")

The following question was removed from the 2018 questionnaire (2017 numbering):

Q59. Were you told how to take your medication in a way you could understand?

For more information on questionnaire redevelopment and the rationale behind adding or removing individual questions please refer to the Survey Development Report, available here: <u>http://nhssurveys.org/survey/2117</u>

### **Further information**

The full national results are on the CQC website, together with an A to Z list to view the results for each trust (alongside the technical document outlining the methodology and the scoring applied to each question):

http://www.cqc.org.uk/inpatientsurvey

The results for England, and trust level results, can be found on the CQC website. You can also find a 'technical document' here which describes the methodology for analysing the trust level results: <u>http://www.cqc.org.uk/inpatientsurvey</u>

The results for the adult inpatient surveys from 2002 to 2017 can be found at: <u>http://www.nhssurveys.org/surveys/425</u>

Full details of the methodology for the survey, including questionnaires, letters sent to patients, instructions for trusts and contractors to carry out the survey, and the survey development report, are available at:

http://www.nhssurveys.org/surveys/1203

More information on the NHS Patient Survey Programme, including results from other surveys and a schedule of current and forthcoming surveys can be found at: <u>http://www.cqc.org.uk/content/surveys</u>

More information about how CQC monitors hospitals is available on the CQC website at: <u>http://www.cqc.org.uk/what-we-do/how-we-use-information/monitoring-nhs-acute-hospitals</u>

#### **Section scores**



Best performing trusts	'Better/Worse'	Only displayed when this trust is better/worse than most other trusts
About the same		This trust's score (NB: Not shown where there are
Worst performing trusts	•	fewer than 30 respondents)

#### The Accident & Emergency Department (answered by emergency patients only)

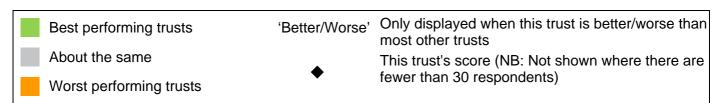
Q3. While you were in the A&E Department, how much information about your condition or treatment was given to you?	0	1	2	3	4	5	6	7	8	9	10	
Q4. Were you given enough privacy when being examined or treated in the A&E Department?	0	1	2	3	4	5	6	7	8	9	10	

### Waiting list or planned admissions (answered by those referred to hospital)

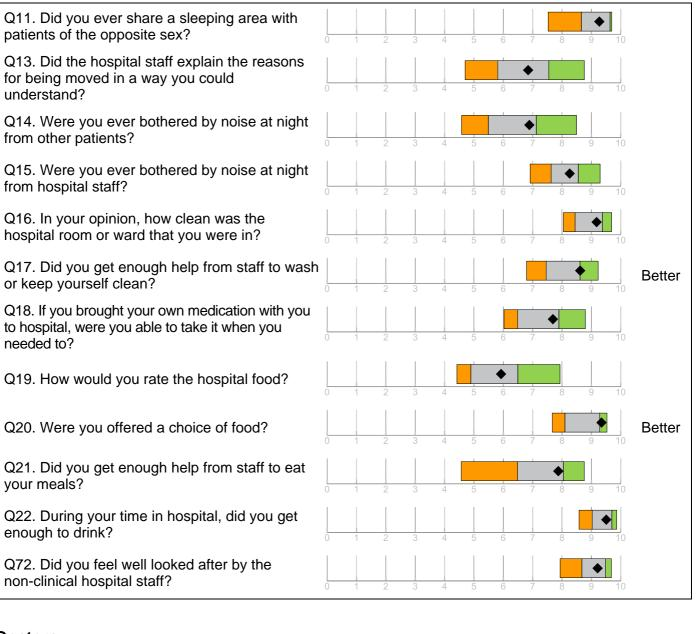
Q6. How do you feel about the length of time you were on the waiting list?	0	1	2	3	4	5	6	7	8	9 10	
Q7. Was your admission date changed by the hospital?	0	1	2	3	4	5	6	7	8	9 10	
Q8. Had the hospital specialist been given all necessary information about your condition/illness from the person who referred you?	0	1	2	3	4	5	6	7	8	9 10	Better

#### Waiting to get to a bed on a ward

Q9. From the time you arrived at the hospital, did								1	•			
you feel that you had to wait a long time to get to a		1		-	1				0	-		
bed on a ward?	0		2	3	4	5	6	(	8	9	10	



### The hospital and ward



#### Doctors


Q23. When you had important questions to ask a doctor, did you get answers that you could understand?	0	1	2	3	4	5	6	7	8	9	10	
Q24. Did you have confidence and trust in the doctors treating you?	0	1	2	3	4	5	6	7	8	9	10	
Q25. Did doctors talk in front of you as if you weren't there?	0	1	2	3	4	5	6	7	8	9	10	
Best performing trusts 'Better/V	Vorse	,	nly d	•	•		n thi	s tru:	st is l	bette	r/wors	e than

About the same

Worst performing trusts

This trust's score (NB: Not shown where there are fewer than 30 respondents)

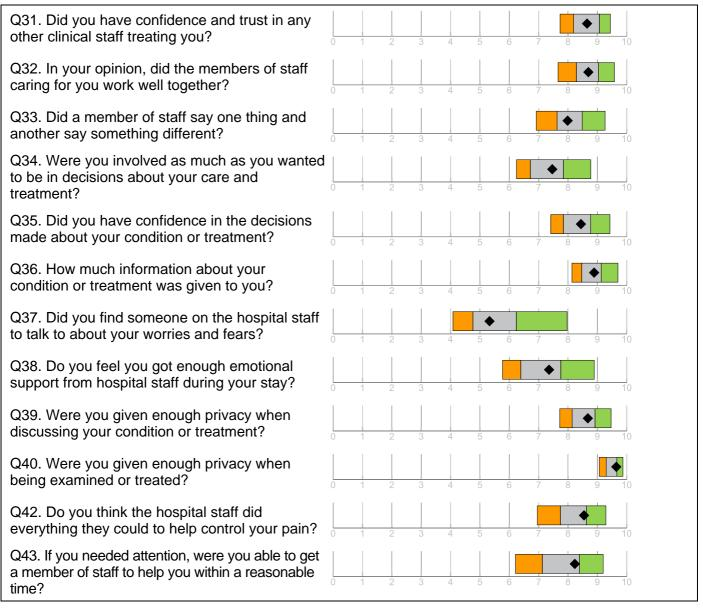
#### Nurses



Best performing trusts	'Better/Worse'	Only displayed when this trust is better/worse than most other trusts
About the same		This trust's score (NB: Not shown where there are
Worst performing trusts	<b>•</b>	fewer than 30 respondents)

### Your care & treatment

Worst performing trusts

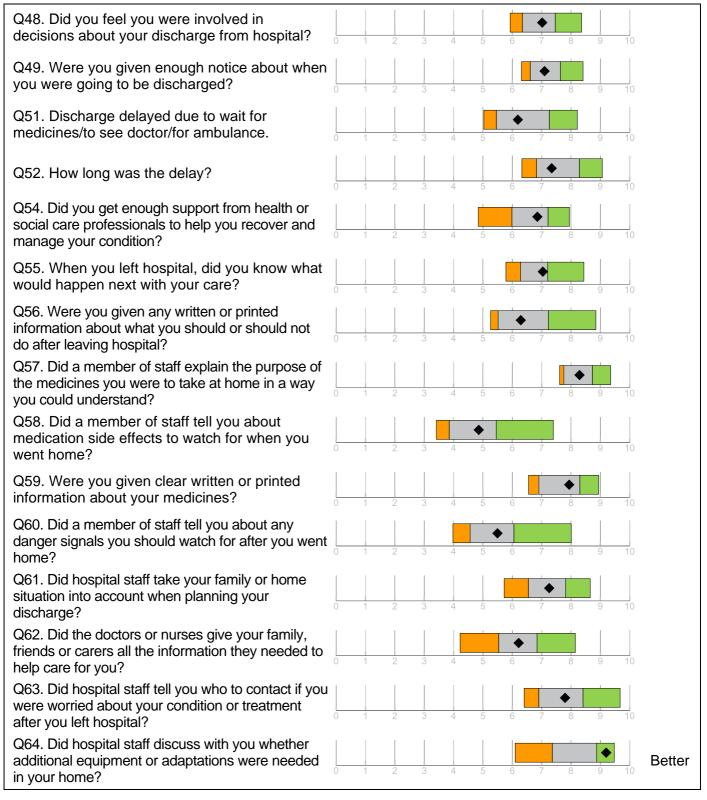


### **Operations & procedures (answered by patients who had an operation or procedure)**

Q45. Did a member of staff answer your about the operation or procedure in a way could understand?	•	1 2	3	4	5	6	7	8	9	10	
Q46. Were you told how you could exp feel after you had the operation or proc		1 2	3	4	5	6	7	•	9	10	
Q47. Afterwards, did a member of staff end how the operation or procedure had gone you could understand?		1 2	3	4	5	6	7	▲	9	10	
Best performing trusts About the same	'Better/Worse	mos	t othe	r trus	sts						e than

This trust's score (NB: Not shown where there fewer than 30 respondents)

### Leaving hospital



Best performing trusts

'Better/Worse' Only displayed when this trust is better/worse than most other trusts

About the same

Worst performing trusts

This trust's score (NB: Not shown where there are fewer than 30 respondents)

Q65. Did hospital staff discuss with you whether you may need any further health or social care services after leaving hospital?

Q66. Was the care and support you expected available when you needed it?



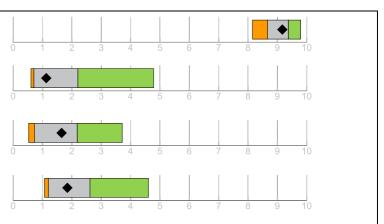
#### Overall views of care and services

Q67. Overall, did you feel you were treated with respect and dignity while you were in the hospital?

Q69. During this hospital stay, did anyone discuss with you whether you would like to take part in a research study?

Q70. During your hospital stay, were you ever asked to give your views on the quality of your care?

Q71. Did you see, or were you given, any information explaining how to complain to the hospital about the care you received?



## **Overall experience**



Best performing trusts	'Better/Worse'	Only displayed when this trust is better/worse than most other trusts
About the same		This trust's score (NB: Not shown where there are
Worst performing trusts	•	fewer than 30 respondents)

	ult Inpatient Survey 2018 rby Teaching Hospitals NHS Foundation Trust	Scores for this NHS trust	Lowest trust score in England	Highest trust score in England	Number of respondents (this trust)	2017 scores for this NHS trust	Change from 2017
The	e Accident & Emergency Department (answered by eme	rgeno	су ра	tient	s only	y)	
S1	Section score	8.5	7.7	9.1			
Q3	While you were in the A&E Department, how much information about your condition or treatment was given to you?	8.2	7.4	9.0	266	8.7	
Q4	Were you given enough privacy when being examined or treated in the A&E Department?	8.8	7.7	9.5	291	9.1	
Wa	iting list or planned admissions (answered by those ref	erred	to h	ospit	al)		
S2	Section score	9.1	8.0	9.7	-		
Q6	How do you feel about the length of time you were on the waiting list?	8.5	6.1	9.7	194	8.8	
Q7	Was your admission date changed by the hospital?	9.4	8.3	9.9	193	9.6	
Q8	Had the hospital specialist been given all necessary information about your condition/illness from the person who referred you?	9.4	7.9	9.6	189	9.1	
Wa	iting to get to a bed on a ward						

S3	Section score	7.7	5.9	9.5			
Q9	From the time you arrived at the hospital, did you feel that you had	7.7	5.9	9.5	516	8.2	↓
	to wait a long time to get to a bed on a ward?						

↑ or ↓ Indicates where 2018 score is significantly higher or lower than 2017 score (NB: No arrow reflects no statistically significant change)
 Where no score is displayed, no 2017 data is available.

Adult Inpatient Survey 2018	44					
Derby Teaching Hospitals NHS Foundation Trust	Scores for this NHS trust	Lowest trust score in England	Highest trust score in England	Number of respondents (this trust)	2017 scores for this NHS trust	Change from 2017
The hospital and ward						
S4 Section score	8.2	6.9	8.8			
Q11 Did you ever share a sleeping area with patients of the opposite sex?	9.3	7.5	9.7	520	9.3	
Q13 Did the hospital staff explain the reasons for being moved in a way you could understand?	6.8	4.7	8.8	154	7.5	
Q14 Were you ever bothered by noise at night from other patients?	6.9	4.6	8.5	519	7.1	
Q15 Were you ever bothered by noise at night from hospital staff?	8.3	6.9	9.3	516	8.4	
Q16 In your opinion, how clean was the hospital room or ward that you were in?	9.2	8.0	9.7	520	9.2	
Q17 Did you get enough help from staff to wash or keep yourself clean?	8.6	6.8	9.2	319	8.7	
Q18 If you brought your own medication with you to hospital, were you able to take it when you needed to?	7.7	6.0	8.8	311	8.0	
Q19 How would you rate the hospital food?	5.9	4.4	7.9	509	6.0	
Q20 Were you offered a choice of food?	9.3	7.7	9.5	514	9.4	
Q21 Did you get enough help from staff to eat your meals?	7.9	4.6	8.8	116	7.4	
Q22 During your time in hospital, did you get enough to drink?	9.5	8.6	9.9	494	9.7	
Q72 Did you feel well looked after by the non-clinical hospital staff?	9.2	7.9	9.7	486	9.3	
Doctors						
S5 Section score	8.7	7.9	9.5			
Q23 When you had important questions to ask a doctor, did you get answers that you could understand?	8.2	7.5	9.4	470	8.5	
Q24 Did you have confidence and trust in the doctors treating you?	9.0	8.4	9.7	518	9.3	
Q25 Did doctors talk in front of you as if you weren't there?	8.7	7.7	9.4	513	9.1	$\downarrow$

↑ or ↓
 Indicates where 2018 score is significantly higher or lower than 2017 score (NB: No arrow reflects no statistically significant change)
 Where no score is displayed, no 2017 data is available.

Adult Inpatient Survey 2018
Derby Teaching Hospitals NHS Foundation Trust

Derby reaching nospitals who roundation must	cores for this NHS trust	Lowest trust score in England	Highest trust score in England	Number of respondents (this trust)	2017 scores for this NHS trust	Change from 2017
Nurses						
S6 Section score	8.1	7.0	9.1			
Q26 When you had important questions to ask a nurse, did you get answers that you could understand?	8.5	6.9	9.4	454	8.7	
Q27 Did you have confidence and trust in the nurses treating you?	8.9	7.7	9.6	521	9.1	
Q28 Did nurses talk in front of you as if you weren't there?	9.0	7.8	9.6	516	9.3	
Q29 In your opinion, were there enough nurses on duty to care for you in hospital?	8.1	6.1	9.1	517	8.0	
Q30 Did you know which nurse was in charge of looking after you? (this would have been a different person after each shift change)	6.1	5.3	8.4	520	6.5	

Ś

Adult Inpatient Survey 2018 Derby Teaching Hospitals NHS Foundation Trust	Scores for this NHS trust	Lowest trust score in England	Highest trust score in England	Number of respondents (this trust)	2017 scores for this NHS trust	Change from 2017
Your care & treatment						
S7 Section score	8.2	7.1	9.2			
Q31 Did you have confidence and trust in any other clinical staff treating you?	8.6	7.7	9.4	358	9.2	$\downarrow$
Q32 In your opinion, did the members of staff caring for you work well together?	8.7	7.7	9.6	503	9.0	$\downarrow$
Q33 Did a member of staff say one thing and another say something different?	8.0	6.9	9.3	518	8.4	$\downarrow$
Q34 Were you involved as much as you wanted to be in decisions about your care and treatment?	7.5	6.2	8.8	514	7.7	
Q35 Did you have confidence in the decisions made about your condition or treatment?	8.4	7.4	9.4	515	8.7	
Q36 How much information about your condition or treatment was given to you?	8.9	8.1	9.7	491	9.0	
Q37 Did you find someone on the hospital staff to talk to about your worries and fears?	5.3	4.1	8.0	296	6.3	$\downarrow$
Q38 Do you feel you got enough emotional support from hospital staff during your stay?	7.4	5.8	8.9	316	7.7	
Q39 Were you given enough privacy when discussing your condition or treatment?	8.7	7.7	9.5	515	9.0	
Q40 Were you given enough privacy when being examined or treated?	9.6	9.1	9.9	517	9.6	
Q42 Do you think the hospital staff did everything they could to help control your pain?	8.5	7.0	9.3	322	8.6	
Q43 If you needed attention, were you able to get a member of staff to help you within a reasonable time?	8.2	6.2	9.2	457	8.2	
Operations & procedures (answered by patients who had a	n op	eratio	on or	proc	edur	e)
S8 Section score	8.1	7.6	9.1	-		-
Q45 Did a member of staff answer your questions about the operation or procedure in a way you could understand?	8.8	8.3	9.6	276	9.1	
Q46 Were you told how you could expect to feel after you had the operation or procedure?	7.6	6.7	8.7	296	7.9	
Q47 Afterwards, did a member of staff explain how the operation or procedure had gone in a way you could understand?	7.9	7.3	9.2	295	8.2	

↑ or ↓
 Indicates where 2018 score is significantly higher or lower than 2017 score (NB: No arrow reflects no statistically significant change)
 Where no score is displayed, no 2017 data is available.

Adult Inpatient Survey 2018	
Derby Teaching Hospitals NHS Foundation Trust	

S9Section score7.26.28.47.4Q48Did you feel you were involved in decisions about your discharge from hospital?7.05.98.44947.4Q49Were you given enough notice about when you were going to be discharged?7.16.38.45137.61Q51Discharge delayed due to wait for medicines/to see doctor/for ambulance.6.25.08.24866.6Q52How long was the delay?7.36.39.14827.6Q54Did you get enough support from health or social care professionals to help you recover and manage your condition?6.94.87.92847.1Q55When you left hospital, did you know what would happen next with your care?7.05.88.4454454Q56Were you given any written or printed information about what you were to take at home in a way you could understand?8.37.69.43718.7Q58Did a member of staff explain the purpose of the medicines you were to take at home in a way you could understand?8.37.69.43718.7Q59Were you given clear written or printed information about your medicines?7.96.68.93598.4Q60Did a member of staff tell you about medication side effects to watch for when you went home?7.35.78.73257.8Q61Did hospital staff take your family or home situation into account when planning your discharge?5.78.08.0362 <th>Derby Teaching Hospitals NHS Foundation Trust</th> <th>Scores for this NHS trust</th> <th>Lowest trust score in England</th> <th>Highest trust score in England</th> <th>Number of respondents (this trust)</th> <th>2017 scores for this NHS trust</th> <th>Change from 2017</th>	Derby Teaching Hospitals NHS Foundation Trust	Scores for this NHS trust	Lowest trust score in England	Highest trust score in England	Number of respondents (this trust)	2017 scores for this NHS trust	Change from 2017
Q48 Did you feel you were involved in decisions about your discharge from hospital?7.05.98.44947.4Q49 Were you given enough notice about when you were going to be discharged?7.16.38.45137.64Q51 Discharge delayed due to wait for medicines/to see doctor/for ambulance.6.25.08.24866.6Q52 How long was the delay?7.36.39.14827.6Q54 Did you get enough support from health or social care professionals to help you recover and manage your condition?7.05.88.4454Q55 When you left hospital, did you know what would happen next with your care?7.05.88.445450Q56 Were you given any written or printed information about what you should or should not do after leaving hospital?8.37.69.43.718.7Q58 Did a member of staff explain the purpose of the medicines you were to take at home in a way you could understand?8.37.69.43.18.7Q59 Were you given clear written or printed information about your medicines?7.96.68.93598.4Q60 Did a member of staff tell you about medication side effects to watch for when you went home?7.05.84.08.03.2Q61 Did hospital staff tale you family or home situation into account watch for after you give range for you?7.35.78.73.257.8Q62 Did the doctors or nurses give your family, friends or carers all the up our condition or treatment after you left hospital?6.24.0<	Leaving hospital						
from hospital?Q49 Were you given enough notice about when you were going to be discharged?7.16.38.45137.61Q51 Discharge delayed due to wait for medicines/to see doctor/for ambulance.6.25.08.24866.6Q52 How long was the delay?7.36.39.14827.6Q54 Did you get enough support from health or social care professionals to help you recover and manage your condition?6.94.87.92847.1Q55 When you left hospital, did you know what would happen next with your care?7.05.88.4454454Q56 Were you given any written or printed information about what you should or should not do after leaving hospital?6.35.38.85036.4Q58 Did a member of staff explain the purpose of the medicines you were to take at home in a way you could understand?6.93.47.43064.8Q59 Were you given clear written or printed information about your medicines?7.96.68.93598.4Q60 Did a member of staff tell you about medication side effects to watch for after you went home?7.35.78.73.257.8Q61 Did hospital staff take your family or home situation into account when planning your discharge?7.86.49.74718.2Q62 Did hospital staff discuss with you whether additional equipment or undricines?7.86.49.74718.2Q63 Did hospital staff discuss with you whether additional equipment or your condition or treatment after you wer tho	S9 Section score	7.2	6.2	8.4			
discharged?Q51 Discharge delayed due to wait for medicines/to see doctor/for ambulance.6.25.08.24866.6Q52 How long was the delay?7.36.39.14827.6Q54 Did you get enough support from health or social care professionals to help you recover and manage your condition?6.94.87.92847.1Q55 When you left hospital, did you know what would happen next with your care?7.05.88.4454Q56 Were you given any written or printed information about what you should or should not do after leaving hospital?6.35.38.85036.4Q57 Did a member of staff explain the purpose of the medicines you were to take at home in a way you could understand?8.37.69.43718.7Q58 Did a member of staff tell you about medication side effects to watch for when you went home?9.93.47.43064.8Q60 Did a member of staff tell you about any danger signals you should weth for after you went home?5.54.08.0382Q61 Did hospital staff take your family or home situation into account when planning your discharge?7.86.49.74718.2Q62 Did the doctors or nurses give you family, friends or carers all the information they needed to help care for you?7.86.49.74718.2Q63 Did hospital staff discuss with you whether additional equipment or your condition or treatment after you left hospital?7.86.49.74718.2Q64 Did hospital staff discuss with you whether additi		7.0	5.9	8.4	494	7.4	
ambulance.7.36.39.14827.6Q52 How long was the delay?7.36.94.87.92847.1Q54 Did you get enough support from health or social care professionals to help you recover and manage your condition?6.94.87.92847.1Q55 When you left hospital, did you know what would happen next with your care?7.05.88.4454555Q56 Were you given any written or printed information about what you should or should not do after leaving hospital?6.35.38.85036.4Q57 Did a member of staff explain the purpose of the medicines you were to take at home in a way you could understand?8.37.69.43718.7Q58 Were you given clear written or printed information about your medicines?6.68.93598.4Q59 Were you given clear written or printed information about your medicines?7.96.68.93598.4Q60 Did a member of staff tell you about any danger signals you should watch for after you went home?5.54.08.03827.8Q61 Did hospital staff take your family or home situation into account when planning your discharge?5.78.73.77.87.8Q63 Did hospital staff tell you who to contact if you were worried about your condition or treatment after you left hospital?7.86.49.77.18.2Q64 Did hospital staff discuss with you whether additional equipment or adaptations were needed in your home?7.86.49.77.18.2<		7.1	6.3	8.4	513	7.6	Ļ
Q54 Did you get enough support from health or social care professionals to help you recover and manage your condition?6.94.87.92847.1Q55 When you left hospital, did you know what would happen next with your care?7.05.88.4454Q56 Were you given any written or printed information about what you should or should not do after leaving hospital?6.35.38.85036.4Q57 Did a member of staff explain the purpose of the medicines you were to take at home in a way you could understand?8.37.69.43718.7Q58 Did a member of staff tell you about medication side effects to watch for when you went home?9.34.47.43064.8Q60 Did a member of staff tell you about any danger signals you should when planning your discharge?5.48.0382382Q61 Did hospital staff take your family or home situation into account when planning your discharge?7.35.78.73257.8Q63 Did hospital staff tell you who to contact if you were worried about your condition or treatment after you whether additional equipment or your condition or treatment after you whether additional equipment or adaptations were needed in your home?7.86.49.51708.8Q64 Did hospital staff discuss with you whether additional equipment or adaptations were needed in your home?8.46.49.51708.8Q65 Did hospital staff discuss with you whether additional equipment or adaptations were needed in your home?8.46.49.51708.8Q64 Did hospital staff discuss	0,	6.2	5.0	8.2	486	6.6	
professionals to help you recover and manage your condition?Q55 When you left hospital, did you know what would happen next with your care?7.05.88.4454Q56 Were you given any written or printed information about what you should or should not do after leaving hospital?6.35.38.85036.4Q57 Did a member of staff explain the purpose of the medicines you were to take at home in a way you could understand?8.37.69.43718.7Q58 Did a member of staff tell you about medication side effects to watch for when you went home?4.93.47.43064.8Q60 Did a member of staff tell you about any danger signals you should watch for after you went home?5.54.08.0382Q61 Did hospital staff take your family or home situation into account when planning your discharge?7.86.49.74718.2Q62 Did the doctors or nurses give your family, friends or carers all the information they needed to help care for you?7.86.49.74718.2Q64 Did hospital staff discuss with you whether additional equipment or your condition or treatment after you whether additional equipment or adaptations were needed in your home?8.46.49.52648.2Q65 Did hospital staff discuss with you whether you may need any further health or social care services after leaving hospital?8.46.49.52648.2Q64 Did hospital staff discuss with you whether you may need any further health or social care services after leaving hospital?8.46.49.5264 <t< td=""><td>Q52 How long was the delay?</td><td>7.3</td><td>6.3</td><td>9.1</td><td>482</td><td>7.6</td><td></td></t<>	Q52 How long was the delay?	7.3	6.3	9.1	482	7.6	
your care?Normalized and the province of the medicines of the medicines you should or should not do after leaving hospital?6.35.38.85036.4Q57 Did a member of staff explain the purpose of the medicines you were to take at home in a way you could understand?8.37.69.43718.7Q58 Did a member of staff tell you about medication side effects to watch for when you went home?4.93.47.43064.8Q59 Were you given clear written or printed information about your medicines?7.96.68.93598.4Q60 Did a member of staff tell you about any danger signals you should for after you went home?7.35.78.73257.8Q61 Did hospital staff take your family or home situation into account when planning your discharge?6.24.28.13446.8Q63 Did hospital staff tell you who to contact if you were worried about your condition or treatment after you left hospital?7.86.49.74718.2Q64 Did hospital staff discuss with you whether additional equipment or adaptations were needed in your home?8.46.49.51708.8Q65 Did hospital staff discuss with you whether you may need any further health or social care services after leaving hospital?8.46.49.52648.2Q64 Did hospital staff discuss with you whether you may need any further health or social care services after leaving hospital?8.57.29.3333		6.9	4.8	7.9	284	7.1	
should or should not do after leaving hospital?8.37.69.43718.7Q57 Did a member of staff explain the purpose of the medicines you were to take at home in a way you could understand?8.37.69.43718.7Q58 Did a member of staff tell you about medication side effects to watch for when you went home?4.93.47.43064.8Q59 Were you given clear written or printed information about your medicines?7.96.68.93598.4Q60 Did a member of staff tell you about any danger signals you should watch for after you went home?5.54.08.0382Q61 Did hospital staff take your family or home situation into account when planning your discharge?7.35.78.73257.8Q62 Did the doctors or nurses give your family, friends or carers all the information they needed to help care for you?7.86.49.74718.2Q64 Did hospital staff tell you who to contact if you were worried about your condition or treatment after you left hospital?9.26.19.51708.8Q65 Did hospital staff discuss with you whether additional equipment or adaptations were needed in your home?8.46.49.52648.2Q65 Did hospital staff discuss with you whether you may need any further health or social care services after leaving hospital?8.46.49.52648.2Q65 Did hospital staff discuss with you were home?8.46.49.52648.28.2Q66 Was the care and support you expected available when you<		7.0	5.8	8.4	454		
were to take at home in a way you could understand?Q58 Did a member of staff tell you about medication side effects to watch for when you went home?4.93.47.43064.8Q59 Were you given clear written or printed information about your medicines?7.96.68.93598.4Q60 Did a member of staff tell you about any danger signals you should watch for after you went home?5.54.08.0382Q61 Did hospital staff take your family or home situation into account when planning your discharge?7.35.78.73257.8Q62 Did the doctors or nurses give your family, friends or carers all the information they needed to help care for you?6.49.74.18.2Q63 Did hospital staff tell you who to contact if you were worried about your condition or treatment after you left hospital?7.86.49.51708.8Q65 Did hospital staff discuss with you whether additional equipment or adaptations were needed in your home?8.46.49.52648.2Q65 Did hospital staff discuss with you whether you may need any further health or social care services after leaving hospital?8.46.49.52648.2Q66 Was the care and support you expected available when you8.57.29.3333333		6.3	5.3	8.8	503	6.4	
watch for when you went home?Q59 Were you given clear written or printed information about your medicines?7.96.68.93598.4Q60 Did a member of staff tell you about any danger signals you should watch for after you went home?5.54.08.0382Q61 Did hospital staff take your family or home situation into account when planning your discharge?7.35.78.73257.8Q62 Did the doctors or nurses give your family, friends or carers all the information they needed to help care for you?6.24.28.13446.8Q63 Did hospital staff tell you who to contact if you were worried about your condition or treatment after you left hospital?7.86.49.74718.2Q64 Did hospital staff discuss with you whether additional equipment or adaptations were needed in your home?9.26.19.51708.8Q65 Did hospital staff discuss with you whether you may need any further health or social care services after leaving hospital?8.46.49.52648.2Q66 Was the care and support you expected available when you8.57.29.3333333	· · · ·	8.3	7.6	9.4	371	8.7	
medicines?Q60 Did a member of staff tell you about any danger signals you should5.54.08.0382Q61 Did hospital staff take your family or home situation into account when planning your discharge?7.35.78.73257.8Q62 Did the doctors or nurses give your family, friends or carers all the information they needed to help care for you?6.24.28.13446.8Q63 Did hospital staff tell you who to contact if you were worried about your condition or treatment after you left hospital?7.86.49.74718.2Q64 Did hospital staff discuss with you whether additional equipment or adaptations were needed in your home?9.26.19.51708.8Q65 Did hospital staff discuss with you whether you may need any further health or social care services after leaving hospital?8.46.49.52648.2Q66 Was the care and support you expected available when you8.57.29.3333333	•	4.9	3.4	7.4	306	4.8	
<ul> <li>watch for after you went home?</li> <li>Q61 Did hospital staff take your family or home situation into account when planning your discharge?</li> <li>Q62 Did the doctors or nurses give your family, friends or carers all the information they needed to help care for you?</li> <li>Q63 Did hospital staff tell you who to contact if you were worried about your condition or treatment after you left hospital?</li> <li>Q64 Did hospital staff discuss with you whether additional equipment or adaptations were needed in your home?</li> <li>Q65 Did hospital staff discuss with you whether you may need any further health or social care services after leaving hospital?</li> <li>Q66 Was the care and support you expected available when you</li> <li>8.5 7.2 9.3 333</li> </ul>		7.9	6.6	8.9	359	8.4	
<ul> <li>when planning your discharge?</li> <li>Q62 Did the doctors or nurses give your family, friends or carers all the information they needed to help care for you?</li> <li>Q63 Did hospital staff tell you who to contact if you were worried about your condition or treatment after you left hospital?</li> <li>Q64 Did hospital staff discuss with you whether additional equipment or adaptations were needed in your home?</li> <li>Q65 Did hospital staff discuss with you whether you may need any further health or social care services after leaving hospital?</li> <li>Q66 Was the care and support you expected available when you</li> <li>8.5 7.2 9.3 333</li> </ul>		5.5	4.0	8.0	382		
<ul> <li>information they needed to help care for you?</li> <li>Q63 Did hospital staff tell you who to contact if you were worried about your condition or treatment after you left hospital?</li> <li>Q64 Did hospital staff discuss with you whether additional equipment or adaptations were needed in your home?</li> <li>Q65 Did hospital staff discuss with you whether you may need any further health or social care services after leaving hospital?</li> <li>Q66 Was the care and support you expected available when you</li> <li>8.5 7.2 9.3 333</li> </ul>		7.3	5.7	8.7	325	7.8	
your condition or treatment after you left hospital? Q64 Did hospital staff discuss with you whether additional equipment or 9.2 6.1 9.5 170 8.8 adaptations were needed in your home? Q65 Did hospital staff discuss with you whether you may need any further health or social care services after leaving hospital? Q66 Was the care and support you expected available when you 8.5 7.2 9.3 333		6.2	4.2	8.1	344	6.8	
adaptations were needed in your home?Q65 Did hospital staff discuss with you whether you may need any further health or social care services after leaving hospital?8.46.49.52648.2Q66 Was the care and support you expected available when you8.57.29.3333		7.8	6.4	9.7	471	8.2	
further health or social care services after leaving hospital?Q66 Was the care and support you expected available when you8.57.29.3333		9.2	6.1	9.5	170	8.8	
		8.4	6.4	9.5	264	8.2	
	Q66 Was the care and support you expected available when you needed it?	8.5	7.2	9.3	333		

↑ or ↓
 Indicates where 2018 score is significantly higher or lower than 2017 score (NB: No arrow reflects no statistically significant change)
 Where no score is displayed, no 2017 data is available.

Adult Inpatient Survey 2018 Derby Teaching Hospitals NHS Foundation Trust	Scores for this NHS trust	Lowest trust score in England	Highest trust score in England	Number of respondents (this trust)	2017 scores for this NHS trust	Change from 2017
Overall views of care and services						
S10 Section score	3.4	2.8	5.5			
Q67 Overall, did you feel you were treated with respect and dignity while you were in the hospital?	9.2	8.2	9.8	511	9.3	
Q69 During this hospital stay, did anyone discuss with you whether you would like to take part in a research study?	1.1	0.6	4.8	445		
Q70 During your hospital stay, were you ever asked to give your views on the quality of your care?	1.7	0.5	3.7	439	1.8	
Q71 Did you see, or were you given, any information explaining how to complain to the hospital about the care you received?	1.8	1.1	4.6	414	2.0	
Overall experience						
S11 Section score	8.3	7.3	9.1			
Q68 Overall	8.3	7.3	9.1	496	8.5	

## Background information

The sample	This trust	All trusts
Number of respondents	534	76668
Response Rate (percentage)	44	45
Demographic characteristics	This trust	All trusts
Gender (percentage)	(%)	(%
Male	50	48
Female	50	52
Age group (percentage)	(%)	(%
Aged 16-35	4	Ę
Aged 36-50	8	8
Aged 51-65	23	23
Aged 66 and older	65	64
Ethnic group (percentage)	(%)	(%
White	92	89
Multiple ethnic group	1	
Asian or Asian British	2	
Black or Black British	1	
Arab or other ethnic group	0	(
Not known	4	Ę
Religion (percentage)	(%)	(%
No religion	17	18
Buddhist	0	(
Christian	77	75
Hindu	0	
Jewish	0	(
Muslim	1	
Sikh	1	
Other religion	0	
Prefer not to say	3	2
Sexual orientation (percentage)	(%)	(%
Heterosexual/straight	93	94
Gay/lesbian	1	
Bisexual	1	(
Other	0	
Prefer not to say	5	2